

# PRODUCT DATA SHEET

Bioworld Technology,Inc.

# Granzyme H (G75) polyclonal antibody

Catalog: BS2543 Host: Rabbit Reactivity: Human, Mouse, Rat

#### **BackGround:**

The Granzyme family of proteins belong to the larger peptidase S1 family.Granzyme H, also designated cytotoxic T-lymphocyte proteinase, cathepsin G-like 2 (CTSGL2) or cytotoxic serine protease C (CSP-C), contains one peptidase S1 domain. Granzyme H localizes to cytoplasmic granules of cytolytic T-lymphocytes and is important for target cell lysis in cell-mediated immune responses.

#### **Product:**

Rabbit IgG, 1mg/ml in PBS with 0.02% sodium azide, 50% glycerol, pH7.2

# **Molecular Weight:**

~ 21, 27 kDa

## **Swiss-Prot:**

P20718

# **Purification&Purity:**

The antibody was affinity-purified from rabbit antiserum by affinity-chromatography using epitope-specific immunogen and the purity is > 95% (by SDS-PAGE).

#### **Applications:**

IHC: 1:50~1:200 IF: 1:50~1:200

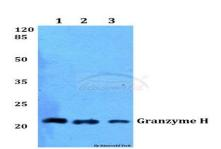
# Storage&Stability:

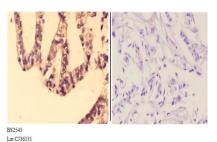
Store at  $4 \,\mathrm{C}$  short term. Aliquot and store at  $-20 \,\mathrm{C}$  long term. Avoid freeze-thaw cycles.

#### **Specificity:**

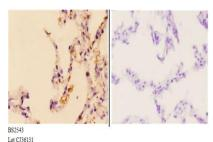
Granzyme H (G75) polyclonal antibody detects endogenous levels of Granzyme H protein.

# **DATA:**





Immunohistochemistry (IHC) analyzes of Granzyme H (G75) pAb in paraffin-embedded human breast carcinoma tissue at 1:50.showing Secreted and Cytoplasmic granule staining. Negative control (the right)Using PBS instead of primary antibody, secondary antibody is Goat Anti-Rabbit IgG-biotin followed by avidin-peroxidase.



Immunohistochemistry (IHC) analyzes of Granzyme H (G75) pAb in paraffin-embedded human lung carcinoma tissue at 1:50.showing Secreted and Cytoplasmic granule staining. Negative control (the right)Using PBS instead of primary antibody, secondary antibody is Goat Anti-Rabbit IgG-biotin followed by avidin-peroxidase.

#### Note:

For research use only, not for use in diagnostic procedure.

## Bioworld Technology, Inc.

Add: 1660 South Highway 100, Suite 500 St. Louis Park,

MN 55416,USA.

Email: <u>info@bioworlde.com</u>

Tel: 6123263284 Fax: 6122933841 Bioworld technology, co. Ltd.

Add: No 9, weidi road Qixia District Nanjing, 210046,

P. R. China.

Email: <a href="mailto:info@biogot.com">info@biogot.com</a>
Tel: 0086-025-68037686
Fax: 0086-025-68035151