

# Prohibitin 2 (PHB2) polyclonal antibody

Catalog: BS70635

Host: Ra

Rabbit

Reactivity: Human, Mouse, Rat

# **BackGround:**

Protein with pleiotropic attributes mediated in a cell-compartment- and tissue-specific manner, which include the plasma membrane-associated cell signaling functions, mitochondrial chaperone, and transcriptional co-regulator of transcription factors and sex steroid hormones in the nucleus.

#### **Product:**

1mg/ml in PBS with 0.02% sodium azide, 50% glycerol, pH7.2

**Molecular Weight:** 

32kDa

**Swiss-Prot:** 

Q99623

**Purification&Purity:** 

The antibody was affinity-purified from rabbit antiserum by affinity-chromatography using epitope-specific immunogen and the purity is > 95% (by SDS-PAGE).

**Applications:** 

WB,1:500 - 1:2000|IHC,1:50 - 1:100|IP,1:50 - 1:200

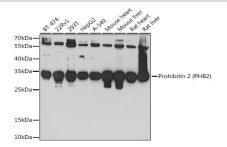
**Storage&Stability:** 

Store at  $4 \,^{\circ}{\rm C}$  short term. Aliquot and store at  $-20 \,^{\circ}{\rm C}$  long term. Avoid freeze-thaw cycles.

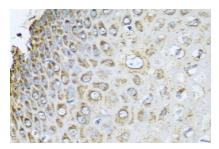
#### **Category:**

Polyclonal Antibodies

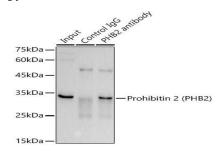
### **DATA:**



Western blot analysis of extracts of various cell lines, using Prohibitin 2) antibody at 1:1000 dilution.<br/>Secondary antibody: HRP Goat Anti-Rabbit IgG at 1:10000 dilution.<br/>br/>Lysates/proteins: 25ug per lane.<br/>br/>Blocking buffer: 3% nonfat dry milk in TBST.<br/>Detection: ECL Basic Kit.<br/>br/>Exposure time: 90s.



Immunohistochemistry of paraffin-embedded human esophagus using Prohibitin 2 ) antibody at dilution of 1:100 .Perform microwave antigen retrieval with 10 mM PBS buffer pH 7.2 before commencing with IHC staining protocol.



Immunoprecipitation analysis of 300ug extracts of A-549 cells using 3ug Prohibitin 2 antibody. Western blot was performed from the immunoprecipitate using Prohibitin 2 antibody at a dilution of 1:1000. **Note:** 

For research use only, not for use in diagnostic procedure.

## Bioworld Technology, Inc.

 Add:
 1660 South Highway 100, Suite 500 St. Louis Park, MN 55416,USA.

 Email:
 info@bioworlde.com

 Tel:
 6123263284

 Fax:
 6122933841

## Bioworld technology, co. Ltd.

 
 Add:
 No 9, weidi road Qixia District Nanjing, 210046, P. R. China.

 Email:
 info@biogot.com

 Tel:
 0086-025-68037686

 Fax:
 0086-025-68035151